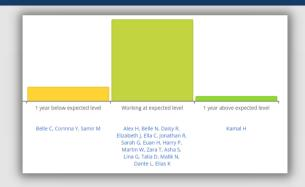
## 5 reasons to reset the diagnostic




We recommend re-setting the Sumdog diagnostic every 4 months, here's why:

Using the most recent diagnostic result, identify at a glance who is on track and who needs extra support.



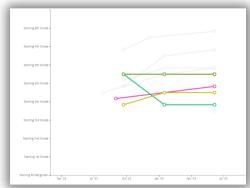
Identify areas of strengths and areas where more teaching or practice is needed.



View individual results to help pinpoint areas for intervention or provide further learning opportunities.



Track students' diagnostic results over time. We recommend resetting 3 times throughout the year to show growth.



Updating the diagnostic before a contest will mean your students will be set level-appropriate questions during the contest week.

